

Innovative technology







MANURHIN K'MX 532TREND

Innovative technology

Sliding headstock automatic lathe MANURHIN K'MX 532 TREND is designed for productive machining of parts from the bars of maximum diameter 32 mm. As the spindle bore diameter is 37 mm, there is no modification of the end of the bar for bar feeder collet needed.

KINEMATICS

Machine is equipped in standard with two electro spindles with maximum speed 10 000 rpm each and with rotary guide bush synchronized by pulleys and belts with main spindle. Five linear CNC axes (X1, Y1, Y2, Z1, Z2) and two rotary axes (C1, C2) enable to machine with high productivity the simple as well as complex parts.

410 mm spindle stroke!

(

0

NANURHIN KMX trend

MANURHINIKMX

101

0 9

11.111


201


Y2 410 mm s

MANURHIN KMX[®]

Optionally the machine can be equipped with motorized tools on rear or frontal part of the tool rack. Eventually for extra axial drilling. The stroke of the main spindle enables to use the machine for turning of shafts up to 400 mm on one clamping. Longer shafts are possible to be made with multiple clamping.

MANURHIN K'MX 532 TREND is typically delivered with automatic bar feeder with encoder and magazine for 3m bars. The parts over 170 mm long are possible to be evacuated from the machine only through the counter spindle. The maximum length of the part is limited theoretically only by the length of the bar. The easy setup of tools on tool rack enables the successful use of this machine for the batches starting by hundreds of pieces.





CLAMPING WITHOUT GUIDE BUSH

Optionally it is possible to main spindle with special longer nose type clamping for collets, which is capable to enter working area through the hole for guide bush. This option can be used for short parts if the guide bush is not necessary. Customer can get shorter bar remnant.



MACHINE PARAMETERS

Maximum bar diameter - main spindle Maximum length of turning on one stroke Main spindle bore Power (100% / 25%) of main spindle Maximum speed of main spindle Spindle direction Main spindle stroke Rapid feed of main spindle Number of tool racks Tool rack main – horizontal stroke X1 Rapid feed of horizontal stroke Tool rack main – vertical stroke Y1 Rapid feed of vertical stroke Tool rack axial - vertical stroke Y 2 Rapid feed of axial tool rack Tool positions (turning) Tools shank size OD operations Counter spindle stroke Rapid feed of counter spindle Maximum bar diameter - counter spindle

Ø 32 (*Ø 36) mm Maximum length of part inside the counter spindle for frontal ejection Maximum length of part for frontal ejection Counter spindle bore Maximum speed of counter spindle Power (100% / 30 min) of counter spindle Evacuation of parts through the counter spindle (for parts max. Ø 26 mm) Air pressure required Air connection by "Banjo" coupling Coolant tank capacity Flowrate Coolant pump pressure Voltage Power input Cable section CNC control system MACHINE DIMENSIONS MACHINE WEIGHT Ø 32 (*Ø 36) mm * optional on request

150 mm 170 mm Ø 37 mm 10 000 rpm 3,7 / 5,5 kW

Optional 6 bar Ø 10 mm 300 l 100 l/min 5,5 bar 3 x 400 V - 50 Hz 32 kVA 16 mm2 FANUC Oi 3 000 x 1 460 x 1 860 mm 4 500 kg

COLLETS AND GUIDE BUSHES



MACHINE DIMENSIONS

On MANURHIN K'MX 532 TREND we use for both main and counter spindle the collets of type 164E (F38) and we recommend steel ultra-precision collets from well-established collets manufacturers. Usually are used grooved collets or smooth collets or collets with longer nose (LN)

400 mm

Ø 37 mm

5,5 / 7,5 kW

10 000 rpm

410 mm

30 m/min

30 m/min

191 mm

30 m/min

260 mm

30 m/min

 $(2 \times 5) + (2 \times 4)$

16 x 16 mm

300 mm

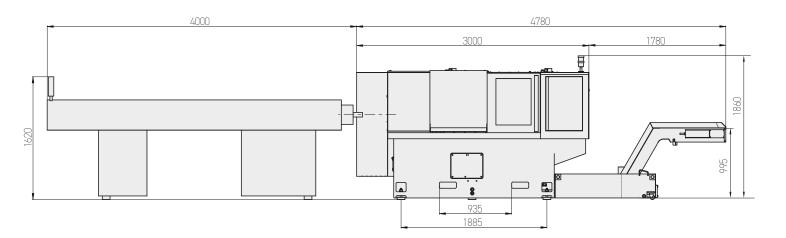
30 m/min

1 80 mm

Left and right



On MANURHIN K'MX 532 TREND we use the guide bushes of type T229 denomination. We recommend the guide bushes with hard metal insert from renowned manufacturers.



CONTACT

TAJMAC-ZPS, a.s.

třída 3. května 1180 763 02 Zlín, Malenovice Czech republic

Phone: +420 577 532 072 Fax: +420 577 533 626 E-mail: info@tajmac-zps.cz Web: www.tajmac-zps.cz